

| PROJECT NAME | LOCATION | | AIA# |
|--------------|----------|---------|------|
| ITEM # | QTY | Model # | SIS# |

SPEC SERIES®

PASS-THRU GLASS FRONT/GLASS REAR SWING DOORS REFRIGERATOR

models STR1RPT-1G-1G STA1RPT-1G-1G STG1RPT-1G-1G



| STR1RPT-1G-1G | | | |
|---------------|---|--|--|
| Exterior | Stainless steel door, front & sides. | | |
| Interior | Stainless steel side walls, back, floor, door liner, & ceiling. | | |
| Shelving | (1) Interior kit option included per full section, factory installed. | | |

| STA1RPT-1G-1G | | | |
|---------------|--|--|--|
| Exterior | Stainless steel door, front & sides. | | |
| Interior | Aluminum side walls & back. Stainless steel floor & ceiling. | | |
| Shelving | (3) Heavy duty, chrome plated, wire shelves per section. | | |

| STG1RPT-1G-1G | | | |
|---------------|--|--|--|
| Exterior | Stainless steel door & front, with matching aluminum sides. | | |
| Interior | Aluminum side walls & back. Stainless steel floor & ceiling. | | |
| Shelving | (3) Heavy duty, PVC coated, wire shelves per section. | | |

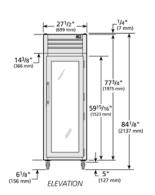
SPECIFICATIONS Dimensions in. mm. Length 271/2 699 Depth 918 36% Height 773/4 1975 Electrical U.S. International Horsepower N/A 1/3 4.8 N/A Amps Voltage 115/60/1 NEMA 5-15P 9 ft. Cord Length 2.74 M.




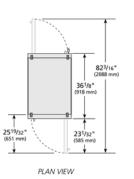
115/60/1 NEMA-5-15R

* Height does not include 6%" (156 mm) for castors or 6" (153 mm) for optional legs. Height does not include 1/4" (7mm) for system mechanical components.
† Depth does not include 11/2 for front & back door handles.

plan view







 $Specifications \ subject \ to \ change \ without \ notice.$ Chart dimensions are rounded up to the nearest \%" (millimeters rounded up to the next whole number).



APPROVALS

AVAILABLE AT



| PROJECT NAME | LOCATION | | AIA# |
|--------------|----------|---------|------|
| ITEM # | QTY | MODEL # | SIS# |

SPEC SERIES®

PASS-THRU GLASS FRONT/GLASS REAR SWING DOORS REFRIGERATOR

models

STR1RPT-1G-1G

STA1RPT-1G-1G

STG1RPT-1G-1G



standard features

REFRIGERATION SYSTEM

- Factory engineered, self-contained, capillary tube system using environmentally friendly (CFC free) 134A refrigerant.
- High capacity, factory balanced refrigeration system that maintains cabinet temperatures of 33°F to 38°F (.5°C to 3.3°C) for the best in food preservation.
- State of the art, electronically commutated evaporator and condenser fan motors. ECM motors operate at higher peak efficiencies and move a more consistent volume of air which produces less heat, reduces energy consumption and provides greater motor reliability.
- Top mounted refrigeration system with evaporator positioned out of food zone to maximize capacity.
- Electronic control.

CABINET CONSTRUCTION

- Insulation entire cabinet structure and solid door are foamed-in-place using Ecomate. A high density, polyurethane insulation that has zero ozone depletion potential (ODP) and zero global warming potential (GWP).
- 5" (127 mm) diameter plate castors locks provided on front set.

DOODS

- "Low-E", double pane thermal insulated glass.
- Lifetime guaranteed bolt style door lock standard.

- Lifetime guaranteed heavy duty all metal working door handles.
- Positive seal self-closing doors with 120° stay open feature. Lifetime guaranteed external cam lift door hinges, four (4) per door section.
- Magnetic door gaskets of one piece construction, removable without tools for ease of cleaning.

LIGHTING

 LED interior lighting, safety shielded. (STR/STA models standard, STG optional)

MODEL FEATURES

- Exterior digital temperature display, available with either °F or °C.
- Evaporator epoxy coated to eliminate the potential of corrosion
- Curb mounting ready.
- NSF-7 compliant for open food product.

ELECTRICAL

 Unit completely pre-wired at factory and ready for final connection to a 115/60/1 phase, 15 amp dedicated outlet. Cord and plug set included.

OPTIONAL FEATURES/ ACCESSORIES

(upcharge & lead times may apply)

- 6" (153 mm) standard legs.
- 6" (153 mm) seismic/flanged legs.
- 6" (153 mm) stainless steel legs.
- Additional shelves.

SHELVING KIT OPTIONS

- STR series kits factory installed at no charge. STA & STG series kits field installed, upcharge applies, lead times may apply.
- Kit #1: Nine (9) sets of #1 type tray slides and pilasters (field installed), bottom support of one (1) 18"L x 26"D (458 mm x 661 mm) pan or two (2) 14"L x 18"D (356 mm x 458 mm) pans.
- Kit #2: One (1) set half-section #2 steel rod tray slides and pilasters (field installed), rim support of one (1) 18"L x 26"D (458 mm x 661 mm) pan.
- Kit #3: Six (6) sets of universal type tray slides and pilasters (field installed), bottom support of one (1) 18"L x 26"D (458 mm x 661 mm) pan, two (2) 14"L x 18"D (356 mm x 458 mm) pans or two (2) 12"L x 20"D (305 mm x 508 mm) pans.
- Kit #4: Three (3) chrome shelves 25"L x 27 ¾"D (635 mm x 705 mm). Four (4) shelf supports included per shelf (field installed); adjustable on 6" (153 mm) increments. Optional wall mounted shelf support pilasters (field installed) with four (4) shelf clips per shelf available; adjustable on ½" (13 mm) increments (must order at time of cabinet order).
- Additional kit option components available individually.